

Measurement of Installed Ground Resistance Central Texas DXCC January 22, 2018 Jim Satterwhite K4HJU Teltest Electronics Laboratories

50 Woodcreek Dr, Woodcreek, Texas 78676 Tel (512) 853-9421 www.teli.us jims@teli.us

1/22/2018 Jim Satterwhite K4HJU

K4HJU Ground Ohms Test Set



2

This Talk

- Was to be about the test set
- To be about:
 - The need for measurement of installed grounds, such as tower grounds.
- Not about:
 - Installing grounds
 - Soil resistivity.
 - Etc.



First Why Is Good Grounding Important?

- Lightning damage
 - Protect equipment and property
 - Potential life safety
- Power ground integrity
- In central Texas difficult to achieve



Lightning Strike!

- In the vicinity of 18 k Amps has to go some place in a short amount of time.
- Due to resistance and inductance many paths are possible.
- One of the more important items is the primary ground and its relation to the attracting structure.



5

Teltest Electronics Laboratories.

My Interest

I have recovered from two lightning strikes



Measurement of Installed Ground Resistance

- Why do it?
- What do you need to do it with?
- How do you go about it?
- What are the problems?
- Install and verify.
- My test set.



Why Measure Installed Grounds?

- Did you achieve your design and installation objectives?
- What is the integrity of the ground system?
- Maintenance.



One Objection to Measurement

- Doesn't tell you what you need to know because of unknown inductance.
- That is true; however the system can never be better than the DC/LF resistance. Therefore, measurement gives you a baseline and you have to apply some intelligence to the problems of inductance. There are a number of good resources to deal with the inductance problem.



Two Categories

• Primary earth ground

Teltest Electronics Laboratories.

- Inductance, wire routing, lightning arrestors etc.
- Here I am concerned about the primary earth ground. The whole system integrity is based on this!



Considerations

Soil resistance behavior is anything but uniform and varies with type of soil, moisture and dissolved salts content. It can be non-linear. It can vary from day to day and month to month.



11

Feltest Electronics Laboratories.

Dynamic Surge Resistance

In the case of a lightning strike the performance of the ground may be significantly better than the measured resistance might indicate. This due to the high voltage and current in the lightning strike breaking down the earth and effectively increasing the ground effectiveness.





Measurement Methods

Simple Ohmmeter

Teltest Electronics Laboratories.

- AC or DC four terminal measurement
- Clamp on inductive measurement



Simple Ohmmeter

Must open the circuit

Teltest Electronics Laboratories.

- Inconvenient and potentially dangerous
- Potentially erroneous due to:
 - DC earth currents
 - Induced power utility currents



AC or DC Four Terminal Measurement

- Must open the circuit
 - Inconvenient and potentially dangerous
- Probably the most accurate if accomplished correctly
- Requires special setup and calculations



Clamp On Inductive


Convenient and accurate

Teltest Electronics Laboratories.

- Requires a competently designed and constructed instrument
- Does not require opening the circuit in most cases



Ham Radio





My first rig circa 1953/54



Jim Satterwhite K4HJU



My Qualifications

- I am not an expert in this area.
- I have considerable experience in designing telephone outside test equipment.
- For me it is a curiosity and hobby that I have applied my design skills to.
- I would like to share what I have learned.





My Career

- Missile guidance systems technican
- EMP studies
- Missile guidance system design resp.
- Telephone outside plant test equipment
- Memory systems testing
- Buried electronic marker location



- Open fault Locator
- Dynamic GPS position solution math
- USB implementation
- Strapdown inertial system
- Vapor deposition system power supplies
- EMC verification and analysis



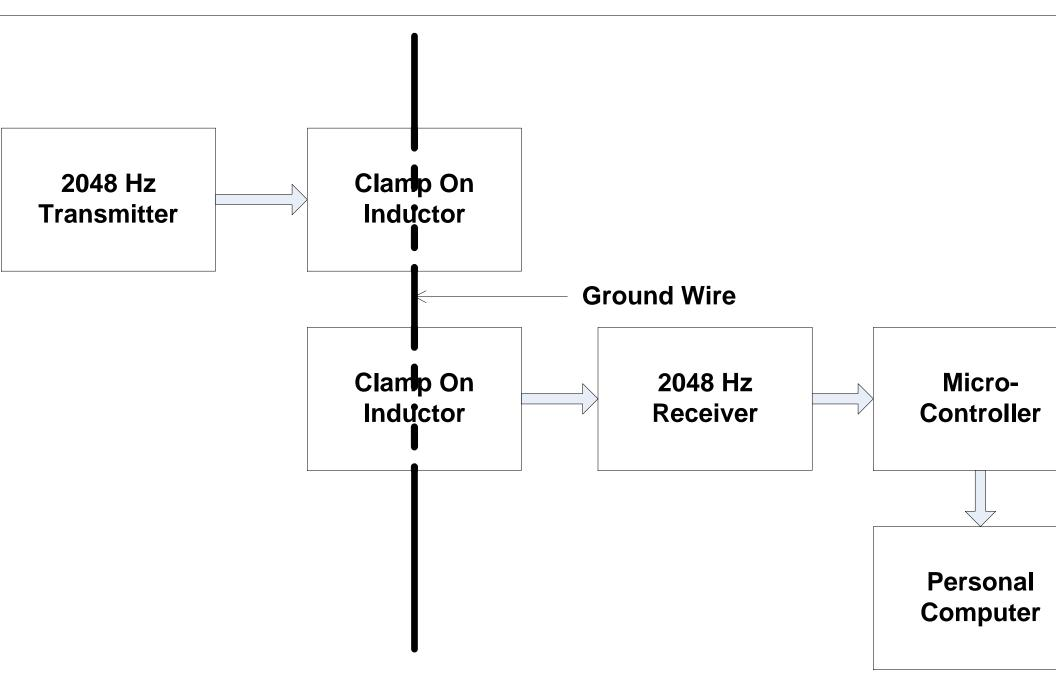


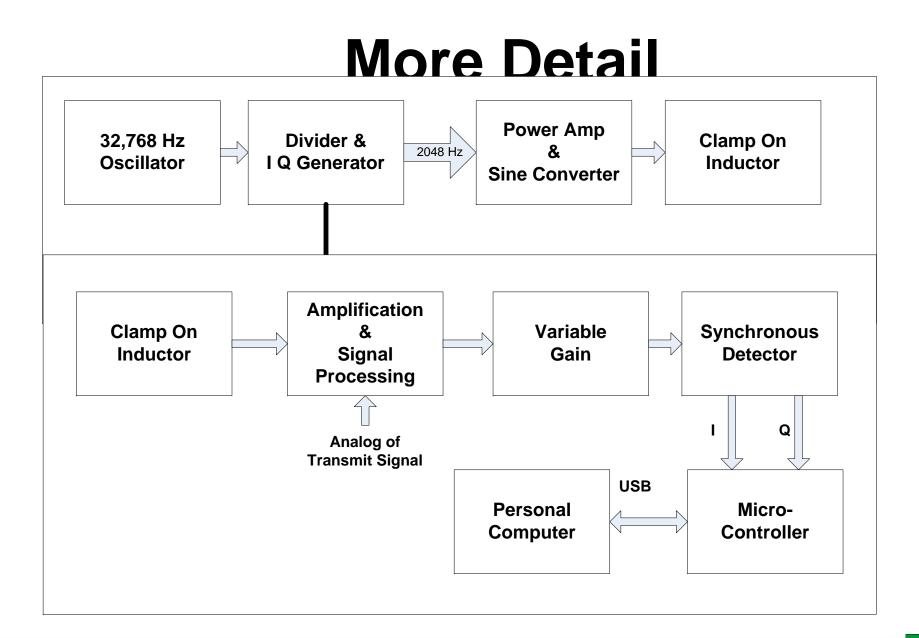
My Design

- Why did I do it?
 - Been wanting to for some time
 - Had time recovering from illness
 - Felt there was a need for such an instrument in the ham community
- Did it make sense to do this?
 - Probably not



Teltest Electronics Laboratories.



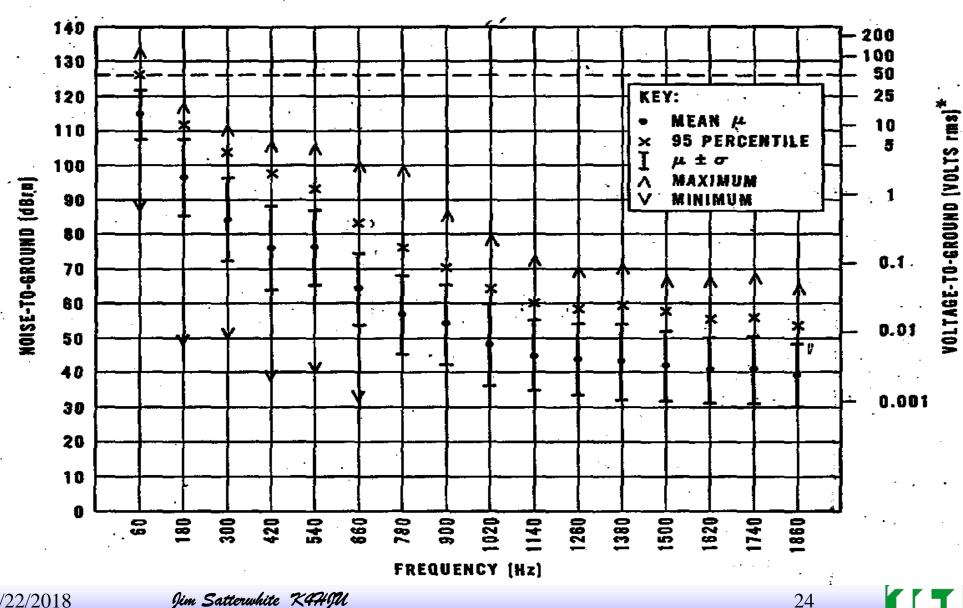




Teltest Electronics Laboratories.

Measurement of Installed Grounds

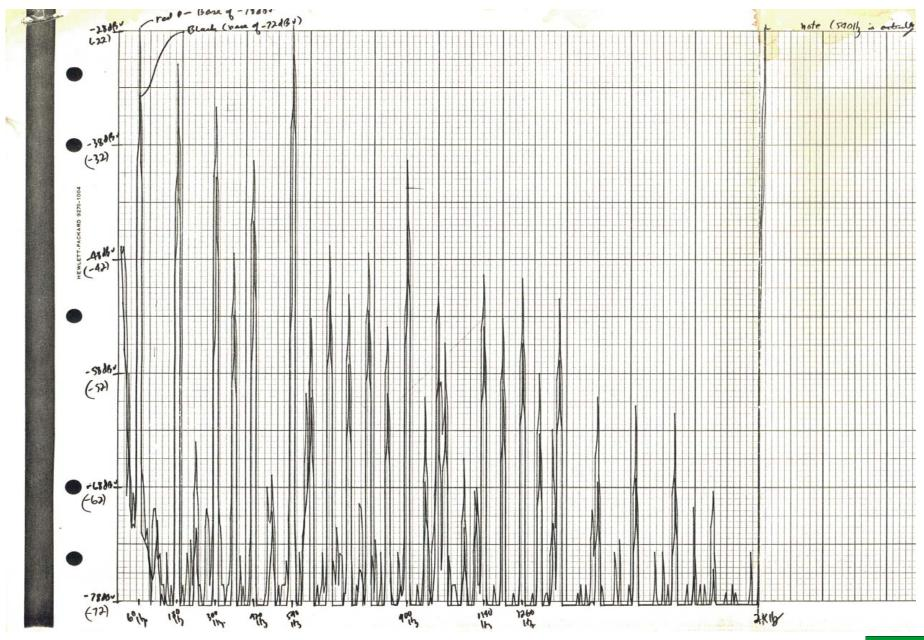
FIG. 4. HARMONIC NOISE LEVEL



72 ROUTES - 9523 OBSERVATIONS

1/22/2018

Measurement of Installed Grounds




1/22/2018



Measurement of Installed Grounds

Clamp On Inductors






Test Set

- Test measurement hardware
- Microprocessor hardware control
- Laptop computer with Windows application






Hardware





Hardware



1/22/2018



Demonstration

- Test Box with a loop and a number of resistance values.
- Ground Ohms Test Set
- Laptop Computer

Teltest Electronics Laboratories.



Measurement of Installed Grounds

Instruments Available



- A number of competent instruments are available
- Cost \$1200 and up



Recommendations

I recommend that the club or those with a significant investment in tower structures purchase a competent ground test instrument for either for use by club members or their personal use.





• Publish the design in QEX

Teltest Electronics Laboratories.

• Replace the laptop with a Raspberry Pi

